21.02.2018

09:15:52h

Datasheet - BNS 33-02ZGST-2187

Safety sensors / BNS 33

SCHMERSAL



(Minor differences between the printed image and the original product may exist!)

- Thermoplastic enclosure
- LED version
- Connector M8 x 1, 4-pole
- · Concealed mounting possible
- · Insensitive to transverse misalignment
- 88 mm x 25 mm x 13 mm
- Long life
 - no mechanical wear
 - Insensitive to soiling
 - AS-Interface Safety at Work available
- Individual contact outlet

Ordering details

Product type description Article number Strobe lamp eCl@ss BNS 33-02ZGST-2187 101173054 4030661302003 27-27-24-02

Approval

Approval



Classification

Standards B10d Normally-closed contact (NC) - notice Nission time notice EN ISO 13849-1 25.000.000 at max. 20% contact load 20 Years $MTTF_{d} = \frac{B_{10d}}{0.1 \times n_{op}}$ $n_{op} = \frac{d_{op} \times h_{op} \times 3600 \text{ s/h}}{t_{cycle}}$

Global Properties

Permanent light	BNS 33
Standards	IEC 60947-5-3, BG-GS-ET-14
Compliance with the Directives (Y/N) CE	Yes
Materials	
- Material of the housings	Plastic, glass-fibre reinforced thermoplastic
Weight	45
Monitoring function of downstream devices (Y/N)	No

Prerequisite evaluation unit Recommended safety-monitoring module Recommended actuator Yes AES 3075, SRB219IT, SRB308IT BPS 33, BPS 33-2326

Mechanical data

Design of electrical connection	Connector M8
mechanical installation conditions	not flush
Active area	Side
Ensured switch distance ON	5/8
- BPS 33 = 5 Actuating magnet	
- BPS 33-2326 = 8 Actuating magnet	
Ensured switch distance OFF	15 / 18
- BPS 33-2326 = 18 Actuating magnet	
- BPS 33 = 15 Actuating magnet	
Repeat accuracy R	≤ 0,1 x
Type of actuation	Magnet
Direction of motion	head-on with regard to the active surface
restistance to shock	30 / 11
Resistance to vibration	10 55 , Amplitude 1

Ambient conditions

Ambient temperature	
- Min. environmental temperature	-25
- Max. environmental temperature	+70
Storage and transport temperature	
- Min. Storage and transport temperature	-25
- Max. Storage and transport temperature	+70
Protection class	IP67

Electrical data

Integrated Safety monitoring module available (Y/N)	No
Cross circuit/short circuit recognition possible (Y/N)	Yes
Voltage type	
Switch frequency	5
Switching voltage	24
Switching current	10
Switching capacity	240 mW

Outputs

Design of control output	Other, Reed contakts
Number of shutters	0
Number of openers	2
Electrical data - Safety outputs	

Number of secure semi-conductor outputs	0
Number of secure outputs with contact	0

Number of semi-conductor outputs with signaling function	0
Number of outputs with signaling function that already have a contact	0
LED switching conditions display	
LED switching conditions display (Y/N)	Yes
The LED is illuminated when the guard is closed.	
ΑΤΕΧ	
Explosion protection categories for gases	None
Explosion protected category for dusts	None
Dimensions	
Dimensions of the sensor	
- Width of sensor	88
- Height of sensor	25
- Length of sensor	13

notice

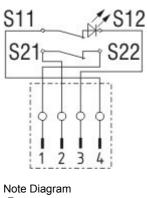
Contact symbols shown for the closed condition of the guard device.

The contact configuration for versions with or without LED is identical.

Included in delivery

Actuators must be ordered separately.

Diagram



Ordering code

02	2 Opener (NC)
11	1 Normally open contact (NO) / 1 Opener (NC)
12	1 Normally open contact (NO) / 2 Opener (NC)
(2)	
without	without LED switching conditions display
G	with LED switching conditions display
(3)	
without	with cable
ST	with connector M8
(4)	
2187	Individual contact outlet
2187-10	Individual contact outlet, with LED
2237	Actuation from cable direction

Documents

Operating instructions and Declaration of conformity (cn) 374 kB, 27.05.2015 Code: mrl_bns33-2187-2363_cn

Operating instructions and Declaration of conformity (it) 297 kB, 08.04.2016 Code: mrl_bns33-2187-2363_it

Operating instructions and Declaration of conformity (pt) 299 kB, 08.05.2017 Code: mrl_bns33-2187-2363_pt

Operating instructions and Declaration of conformity (de) 300 kB, 14.03.2016 Code: mrl_bns33-2187-2363_de

Operating instructions and Declaration of conformity (es) 300 kB, 08.04.2016 Code: mrl_bns33-2187-2363_es

Operating instructions and Declaration of conformity (da) 303 kB, 27.08.2012 Code: mrl_bns33-2187-2363_da

Operating instructions and Declaration of conformity (fr) 300 kB, 18.05.2016 Code: mrl_bns33-2187-2363_fr

Operating instructions and Declaration of conformity (pl) 330 kB, 08.04.2016 Code: mrl_bns33-2187-2363_pl

Operating instructions and Declaration of conformity (sv) 308 kB, 16.04.2012 Code: mrl_bns33-2187-2363_sv

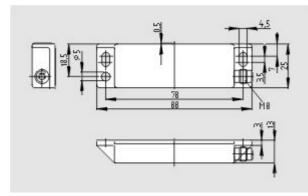
Operating instructions and Declaration of conformity (jp) 539 kB, 22.08.2017 Code: mrl_bns33-2187-2363_jp

Operating instructions and Declaration of conformity (nl) 424 kB, 05.11.2009 Code: mrl_bns33-2187-2363_nl

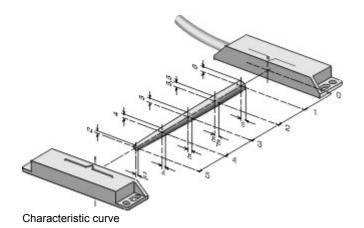
Operating instructions and Declaration of conformity (en) 299 kB, 14.03.2016 Code: mrl_bns33-2187-2363_en

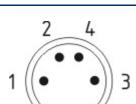
EAC certification (ru) 782 kB, 05.10.2015 Code: q_6044p17_ru

Images



Dimensional drawing (basic component)





Contact arrangement

System components

Actuator

101107771 - BPS 33



101148482 - BPS 33-2326

• higher switching distance 8

Accessories



101158893 - SPACER BN 31/33

• to mount the magnetic safety sensor and actuator on ferromagnetic material

Connector



101194060 - BNS-Y-02

• enables the interconnection and the connection of BNS safety sensors to a common safety monitoring module

• for BNS 33, BNS 36, BNS 260 (with 2)

K.A. Schmersal GmbH & Co. KG, Möddinghofe 30, D-42279 Wuppertal The data and values have been checked throroughly. Technical modifications and errors excepted. Generiert am 21.02.2018 - 09:15:53h Kasbase 3.3.0.F.64I