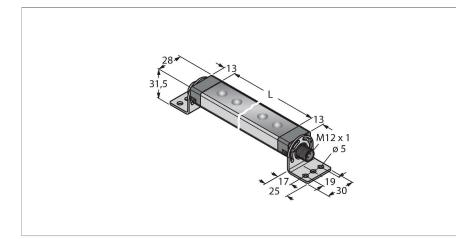


WLS28-2CW990L25XQ Work Light – Linear Light



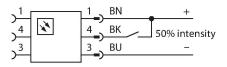
Technical data

Туре	WLS28-2CW990L25XQ	
ID	3087832	
Signal and display data		
Purpose	LED work light	
Function	Linear light	
Light type	White	
Color temperature	6100+7000 K	
Luminous flux lumen	2275 lm	
Aperture angle degree	25 °	
Beam angle	25°	
LED service life (L70)	50000 h	
Dimmable	Two-stage	
Features of color 1	White, Permanently on, 2100 Im	
Electrical data		
Operating voltage	1230 VDC	
DC rated operational current	≤ 2590 mA	
Input power	31.08 W	
Mechanical data		
Cascadable	Yes	
Design	Rectangular, WLS28-2	
Dimensions	1040 x 28 x 21 mm	
Housing material	Metal, AL	
Window material	Acrylic, clear	
Electrical connection	Connector, M12 × 1, PVC	
Number of cores	4	
Ambient temperature	-40+70 °C	

Features

- Cascadable
- Light beam: 990mm
- Operating voltage: 12...30 VDC
- Protection class: IP50
- Color: White
- M12 x 1 male, straight, 4-pin
- Window with 25-degree lens
- SMBWLS28RA mounting bracket included in delivery

Wiring diagram



Functional principle

The low-energy LED work lights are ideally suited for industrial applications. The color temperature is between 6,000 and 7,100 Kelvin (cool white). Depending on the model, the luminous flux is 325 or 2600 lumen. Some work lights are switched on/off via supply power (10...30 VDC) and some types by means of a button directly at the LED lamp. In addition, the LED can be dimmed to 50% of its light output by activating a high signal on PIN 4, or for the variants with a switch, by means of a further switch position. On some models the light output is continuously dimmable via a PWM signal on pin 4. Cascadable variants are also available. Variants with a clear or diffuse plastic windows, as well as with an aperture angle of 25° Application note:

Cascading with 12 V supply allows total light length of 1.4 m. Cascading with 24 V supply allows total light length of 3.0 m. Cascading with 30 V supply allows total light length of 3.1 m.

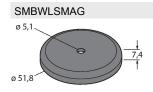
At 50% light intensity, the length specifications should be doubled.



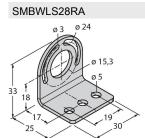
Technical data

Storage temperature	-40+70 °C	
Relative humidity	090 %	0% 50% 50% 0%
Protection class	IP50	
Tests/approvals		60° 60°
Approvals	CE, UL	Lens "±25°
		200 200

Accessories



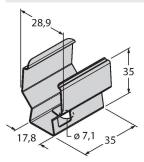
3019574 Magnetic mounting bracket for mounting on metallic surfaces, for mounting WLS28 work lights



3015764

Mounting bracket, angled, metal, for WLS28 work lights, 5 mm drill holes, screw set included

SMBWLS28SP



3088063 Snap bracket for mounting WLS28 work lights

Accessories

